

OutdoorYardStore

From our gard to garry

OutdoorYardStore

Ornamental Iron Panels

OPTIONS







CURVE TOP Fixed

RESIDENTIAL

1" RAILS - 16G / 5%" PICKETS - 18G

	FLAT TOP AND BOTTOM Fixed or Biased	PINCHED SPEAR TIP Fixed
3'	✓	
3.5'	✓	
4'	✓	
5'	✓	
6'	✓	✓

COMMERCIAL

1 1/2" RAILS - 14G / 3/4" PICKETS - 16 G

FLAT TOP AND BOTTOM Fixed or Biased		PINCHED SPEAR TIP	CURVE TOP Fixed
5'	✓		
6'	✓	✓	
7'	✓	✓	✓
8'	✓	✓	✓

INDUSTRIAL

2" RAILS - 12G / 1" PICKETS - 14G

	FLAT TOP AND BOTTOM Fixed or Biased	PINCHED SPEAR TIP	CURVE TOP
7'	✓	✓	
8'	✓	✓	✓

Ornamental Iron Posts

	2" x 2"	2.5" x 2.5"	3" x 3"	4" x 4"
6'	✓ 14G			
7'	✓ 14G			
8'	✓ 14G	✓ 11G		
9'	✓ 14G	✓ 11G	✓ 11G	✓ 11G
10'	✓ 14G	✓ 11G	✓ 11G	✓ 11G
11 '				
12'			✓ 11G	✓ 11G

Hardware

Available for sale:

- Hinges
- Latches
- Locks
- Cane Bolts
- Mounting Brackets

and more ...

ColorSTEEL Fencing

WHY ColorSTEEL PRIVACY FENCING?

ColorSTEEL Fencing is built to last and provides your family or business with privacy and security. Features a unique panel system with stylish design that is neighbor friendly, easy to maintain, durable, fire resistant, rot and termite resistant.



ECO FRIENDLY



FIRE RETARDANT



WEATHERPROOF



RUST-PROOF



COLOR STABILITY



TERMITE-PROOF



PANEL WIDTHS 8'

PANEL HEIGHTS 3'- 7'

GATE WIDTHS 3'- 6'

GATE HEIGHTS 3'- 8'

ColorSTEEL INFILL SHEET PROFILE OPTIONS



REFLECT PROFILE

Our unique reflect profile ensures your fence looks great from both sides.

UNIVERSAL POSTS & RAILS



RAIL PROFILE



POST PROFILE


Our unique post and rail is designed to work seamlessly with our reflect infill sheets

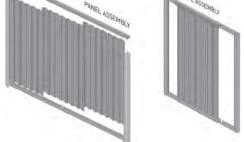
OutdoorYardStore

www.OutdoorYardStore.com

ColorSTEEL Fencing

ColorSTEEL PANEL AND GATE COMPONENTS





8' WIDE X 6' HIGH PANEL

3 x Infill Sheets 2 x C-Posts @ 8'

2 x Rails @ 8'

16 Tek Screws 2 x Post Caps

GATE

2 x Gate Stiles

2 × 2.5" X 2.5" Pre-Gal Heavy Duty Posts

1 x Inner Strip

2 x Infill sheets for 4' or 5' Wide Gate

3 x Infill sheets for 6' Wide Gate

2 x Rails @ 8' 12 Tek screws


ColorSTEEL PANEL WITH SLAT LAT TRELLIS





(adds 1' to fence height) 3 x Infill Sheets 2 x C-Posts @ 10'

3 x Rails @ 8' 1 x Slat Lat Infill 22 Tek Screws



AVAILABLE COLORS










Aluminum

BEDROCK



GATES
4' X 4' straight
4' X 10' Bedrock
Double Drive Single Arch Gate

HOME SERIES


Square Edge Rail 3/4" Pickets 6' Wide Panels 2" Post Height: 3'- 6'

HAVEN SERIES

Decorative Rail 3/4" Pickets 6' Wide Panels 2-1/2" Post Height: 4'- 6'



GRANITE



GATES 3'X4' / 4'X4' / 4'X5' 5'X4' / 5'X5' 6'X4' / 6'X5'

* Arched and Straight gates available

* Different colors available

HOME SERIES


Square Edge Rail 3/4" Pickets 6' Wide Panels 2" Post Height: 3'- 6'

HAVEN SERIES

Decorative Rail 3/4" Pickets 8' Wide Panels 2-1/2" Post Height: 4'- 6'



MARBLE



GATES 4'X3' / 5'X3' 5'X4' 5'X5' / 6'X5'

* Arched and Straight gates available

HOME SERIES

Square Edge Rail 3/4" Pickets 6' Wide Panels 2" Post


Height: 3'- 6'

HAVEN SERIES

Decorative Rail 3/4" Pickets 8' Wide Panels 2-1/2" Post Height: 4'- 6'



AMETHYST



GATES 3' X 4' / 3' X 5' 6' X 4'

* Arched and Straight gates available

HOME SERIES

Square Edge Rail 3/4" Pickets 6' Wide Panels 2" Post Height: 3'- 6'

HAVEN SERIES

Decorative Rail 3/4" Pickets 8' Wide Panels 2-1/2" Post Height: 4'- 6'



Slat Fencing

WHY SLAT FENCING?

Aluminum Slat fencing achieves this look through their stylish 2.55" aluminum slat that is strong, durable and requires no maintenance. Clean installation is possible with no visible screws or fixings due to its innovative patented design.





PANEL WIDTH 95"

PANEL HEIGHT 72"

39 2/5"

GATE HEIGHT 72"

WIDTH AND HEIGHT ADJUSTABLE PANELS



0.35 inches
SPACING BETWEEN
EACH SLAT

Private and non-climbable, without completely cutting off air flow.

OutdoorYardStore

www.OutdoorYardStore.com

Slat Fencing

ALUMINUM SLAT FENCING PANELS



24 x 95" Slats



1 x Side Frame Rail



1 x Side Frame Rail End Plate




Center Support Rail 71" Long



Center Support Rail Cap



30 x Self drilling wafer head screws, zinc plated



Base Plate Set

ONE WAY POSTS

2 x 95" Posts

2 x Friction Fit Inserts

2 x Post Inserts

2 x 2.55" Post Caps

TWO WAY POSTS

2 x 95" Posts

4 x Friction Fit Inserts

4 x Post Inserts

2 x 2.55" Post Caps

THREE WAY POSTS

2 x 95" Posts

6 x Friction Fit Inserts

6 x Post Inserts

2 x 2.55" Post Caps







ALUMINUM SLAT FENCING GATES



PEDESTRIAN GATES

2 x 71" Gate Side Frames

2 x 71" Punched Inserts

2 x 71" Gate Cover Inserts

4 x 38" Gate Slat (screw flutes)

20 x 38" Slats

2 x Plastic Gate Caps

16 x Steel Screws (zinc flake coating)

*Excluding hinges and latches.



DRIVEWAY GATES

2 x 71" Gate Side Frames

2 x 71" Punched Inserts

2 x 71" Gate Cover Inserts

5 x 69.5" Gate Slat (screw flutes)

16 x 69.5" Slats

2 x Plastic Gate Caps

32 x Steel Screws (zinc flake coating)

3 x 67.5" Gate Rails

AVAILABLE COLORS







GRAY

WHITE

OutdoorYardStore

Custom Gates and Fencing

Add security and elegance to your property with custom iron fences. We have industrial, commercial, and residential iron fences of all sizes. We will work with you to design an iron fence perfect for your specific needs and preferences.



To give the iron a specific color, it can be powder coated. We will work with you to craft custom designs and ornamental pieces within the fence if desired.



